LT2SS



CATEGORY

TOPAZ CAFÉ RANGE

RANGE

Topaz Upright

JNIT

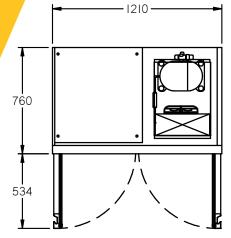
T FREEZ

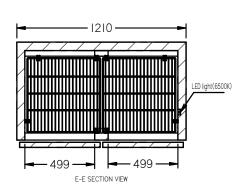
TYPE

SELF CONTAINE

DOORS

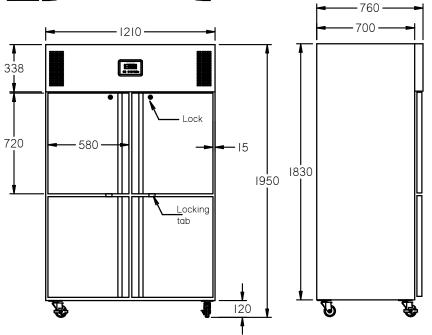
2











ELEVATION

SPECFICATIONS	
CAPACITY LITRES	895
TEMPERATURE	-18°C / -22°C
DIMENSIONS - W X D X H (ON 120 MM H CASTORS) MM	1210W x 760 D x 1950 H
WEIGHT UNPACKED (KG)	146
STANDARD INCLUSION	IS
DOOR TYPE/SPLIT	Standard: S (Solid Door)
FINISH (INTERIOR AND Exterior excluding rear and under)	S (Stainless Steel) interior and exterior excluding rear and under
SHELVES/DOOR (ADJUSTABLE Strips and Clips)	8
GAS TYPE	
REFRIGERANT	R404a

ELECTRICAL	
POWER SUPPLY	10 amp
POWER CABLE LENGTH (METRES)	2
RUNNING AMPS	3.1
PERFORMANCE	
KWH/24H READING	13.65
TEST CONDITIONS	L1
AMBIENT RATING	38°C

SIDE VIEW